MONTGOMERY COUNTY EMERGENCY SERVICES DISTRICT NO. 8

MONTGOMERY COUNTY, TEXAS

ANNUAL FINANCIAL REPORT

SEPTEMBER 30, 2010

MONTGOMERY COUNTY EMERGENCY SERVICES DISTRICT NO. 8

MONTGOMERY COUNTY, TEXAS

ANNUAL FINANCIAL REPORT

SEPTEMBER 30, 2010

TABLE OF CONTENTS

	PAGE
INDEPENDENT AUDITOR'S REPORT	1-2
MANAGEMENT'S DISCUSSION AND ANALYSIS	3-7
STATEMENT OF NET ASSETS AND GOVERNMENTAL FUNDS BALANCE SHEET	8
RECONCILIATION OF THE GOVERNMENTAL FUNDS BALANCE SHEET TO THE STATEMENT OF NET ASSETS	9
STATEMENT OF ACTIVITIES AND GOVERNMENTAL FUNDS REVENUES, EXPENDITURES AND CHANGES IN FUND BALANCE	10
RECONCILIATION OF THE GOVERNMENTAL FUNDS STATEMENT OF REVENUES, EXPENDITURES AND CHANGES IN FUND BALANCE TO THE STATEMENT OF ACTIVITIES	11
NOTES TO BASIC FINANCIAL STATEMENTS	12-27
REQUIRED SUPPLEMENTARY INFORMATION	
SCHEDULE OF REVENUES, EXPENDITURES AND CHANGES IN FUND BALANCE-BUDGET AND ACTUAL-GENERAL FUND	29
OTHER SUPPLEMENTARY INFORMATION	
STATEMENT OF CASH FLOWS – GENERAL FUND	31
LISTING OF THE NUMBER OF EMERGENCY RESPONSES MADE WITHIN AND OUTSIDE THE DISTRICT (NOT AVAILABLE)	
SCHEDULE OF INSURANCE AND BONDING COVERAGE	32-33
TAXES LEVIED AND RECEIVABLE	34-35
BOARD OF COMMISSIONERS AND CONSULTANTS	36-37

McCALL GIBSON SWEDLUND BARFOOT PLLC

Certified Public Accountants

13100 Wortham Center Drive Suite 235 Houston, Texas 77065-5610 (713) 462-0341 Fax (713) 462-2708 E-Mail: mgsb@mgsbpllc.com 7801 N. Capital of Texas Hwy. Suite 350 Austin, Texas 78731-1169 (512) 418-2358 Fax: (512) 340-0604 www.mgsbpllc.com

Board of Commissioners Montgomery County Emergency Services District No. 8 Montgomery County, Texas

Independent Auditor's Report

We have audited the accompanying financial statements of the governmental activities and major fund of Montgomery County Emergency Services District No. 8 (the "District"), as of and for the year ended September 30, 2010, which collectively comprise the District's basic financial statements as listed in the table of contents. These financial statements are the responsibility of the District's management. Our responsibility is to express an opinion on these financial statements based on our audit.

We have conducted our audit in accordance with auditing standards generally accepted as promulgated within the United States of America. Those standards require that we plan and perform the audit to obtain reasonable assurance about whether the financial statements are free of material misstatement. An audit includes consideration of internal control over financial reporting as a basis for designing audit procedures that are appropriate in the circumstances, but not for the purpose of expressing an opinion on the effectiveness of the District's internal control over financial reporting. Accordingly, we express no such opinion. An audit includes examining, on a test basis, evidence supporting the amounts and disclosures in the financial statements. An audit also includes assessing the accounting principles used and significant estimates made by management, as well as evaluating the overall financial statement presentation. We believe that our audit provides a reasonable basis for our opinion.

In our opinion, the financial statements referred to above present fairly, in all material respects, the respective financial position of the governmental activities and major fund of District as of September 30, 2010, and the respective changes in financial position for the year then ended in conformity with accounting principles generally accepted in the United States of America.

DRAFT SUBJECT TO CHANGE

Board of Commissioners Montgomery County Emergency Services District No. 8

The Management's Discussion and Analysis on pages 3 through 7 and the Schedule of Revenues, Expenditures, and Changes in Fund Balance – Budget and Actual – General Fund on page 29 are not a required part of the basic financial statements but are supplementary information required by accounting principles generally accepted in the United States of America. We have applied certain limited procedures, which consisted principally of inquiries of management regarding the methods of measurement and presentation of the required supplementary information. However, we did not audit the information and express no opinion on it.

Our audit was conducted for the purpose of forming opinions on the financial statements that collectively comprise the District's basic financial statements. Other supplementary information on pages 31 through 37 is presented for purposes of additional analysis and is not a required part of the basic financial statements. The supplementary information, excluding that portion marked "Unaudited" on which we express no opinion, has been subjected to the auditing procedures applied in the audit of the basic financial statements and, in our opinion, is fairly stated in all material respects in relation to the basic financial statements taken as a whole.

McCall Gibson Swedlund Barfoot PLLC Certified Public Accountants

May 23, 2011

Management's discussion and analysis of Montgomery County Emergency Services District No. 8's (the "District") financial performance provides an overview of the District's financial activities for the fiscal year ended September 30, 2010. Please read it in conjunction with the District's financial statements, which begin on page 8.

USING THIS ANNUAL REPORT

This annual report consists of a series of financial statements. The basic financial statements include: (1) fund financial statements and government-wide financial statements and (2) notes to the financial statements. The fund financial statements and government-wide financial statements combine both: (1) the Statement of Net Assets and Governmental Funds Balance Sheet and (2) the Statement of Activities and Governmental Funds Revenues, Expenditures and Changes in Fund Balance. This report also includes other supplementary information in addition to the basic financial statements.

GOVERNMENT-WIDE FINANCIAL STATEMENTS

The District's annual report includes two financial statements combining the government-wide financial statements and the fund financial statements. The government-wide portion of these statements provides both long-term and short-term information about the District's overall status. Financial reporting at this level uses a perspective similar to that found in the private sector with its basis in full accrual accounting and elimination or reclassification of internal activities.

The first of the government-wide statements is the Statement of Net Assets. This information is found in the Statement of Net Assets column on page 8. The Statement of Net Assets is the District-wide statement of its financial position presenting information that includes all of the District's assets and liabilities, with the difference reported as net assets. Over time, increases or decreases in net assets may serve as a useful indicator of whether the financial position of the District as a whole is improving or deteriorating. Evaluation of the overall health of the District would extend to other non-financial factors.

The government-wide portion of the Statement of Activities on page 10 reports how the District's net assets changed during the current fiscal year. All current year revenues and expenses are included regardless of when cash is received or paid.

FUND FINANCIAL STATEMENTS

The combined statements also include fund financial statements. A fund is a grouping of related accounts that is used to maintain control over resources that have been segregated for specific activities or objectives. The District has one governmental fund type. The General Fund accounts for resources not accounted for in another fund, property tax revenues, costs and general expenditures.

FUND FINANCIAL STATEMENTS (Continued)

Governmental funds are reported in each of the financial statements. The focus in the fund statements provides a distinctive view of the District's governmental funds. These statements report short-term fiscal accountability focusing on the use of spendable resources and balances of spendable resources available at the end of the year. They are useful in evaluating annual financing requirements of the District and the commitment of spendable resources for the near-term.

Since the government-wide focus includes the long-term view, comparisons between these two perspectives may provide insight into the long-term impact of short-term financing decisions. The adjustments columns, the Reconciliation of the Governmental Funds Balance Sheet to the Statement of Net Assets on page 9 and the Reconciliation of the Governmental Funds Statement of Revenues, Expenditures and Changes in Fund Balance to the Statement of Activities on page 11 explain the differences between the two presentations and assist in understanding the differences between these two perspectives.

NOTES TO THE BASIC FINANCIAL STATEMENTS

The accompanying notes to the basic financial statements provide information essential to a full understanding of the government-wide and fund financial statements. The notes to the basic financial statements can be found on pages 12 through 27 in this report.

OTHER INFORMATION

In addition to the basic financial statements and accompanying notes, this report also presents certain required supplementary information ("RSI"). The budgetary comparison schedule is included as RSI for the General Fund.

GOVERNMENT-WIDE FINANCIAL ANALYSIS

Net assets may serve over time as a useful indicator of the District's financial position. In the case of the District, assets exceeded liabilities by \$4,129,507 as of September 30, 2010.

A portion of the District's net assets reflects its investment in capital assets (e.g. land, buildings, emergency vehicles and equipment), less any debt used to acquire those assets that is still outstanding. The District uses these assets to provide fire fighting and fire prevention services within the District.

The following is a comparative analysis of government-wide changes in net assets:

GOVERNMENT-WIDE FINANCIAL ANALYSIS (Continued)

Summary	of of	Changes	in th	e Statement	t of Net	Assets	

Current and Other Assets Capital Assets (Net of Accumulated	2010 \$ 2,059,838	2009 \$ 4,600,157	Change Positive (Negative) \$(2,540,319)
Depreciation)	8,902,783	2,409,419	6,493,364
Total Assets	<u>\$10,962,621</u>	\$ 7,009,576	\$ 3,953,045
Long-Term Liabilities Other Liabilities	\$ 5,960,364 <u>872,750</u>	\$ 4,145,354 454,798	\$(1,815,010) (417,952)
Total Liabilities	\$ 6,833,114	\$ 4,600,152	<u>\$(2,232,962)</u>
Net Assets: Invested in Capital Assets, Net of Related Debt Unrestricted	\$ 2,861,431 1,268,076	\$ 801,281 	\$ 2,060,150 (340,067)
Total Net Assets	\$ 4,129,507	<u>\$ 2,409,424</u>	<u>\$ 1,720,083</u>

The following table provides a summary of the District's operations for the years ended September 30, 2010, and September 30, 2009. The District's net assets increased by \$1,720,083, accounting for a 71.4% growth in net assets.

	Summary of Changes in the Statement of Activities						
		2010		2009	(Change Positive Negative)	
Revenues:		_		,		7:	
Property Taxes	\$	2,603,618	\$	2,218,761	\$	384,857	
Other Revenues		1,823,696		120,997		1,702,699	
Total Revenues	\$	4,427,314	\$	2,339,758	\$	2,087,556	
Expenses for Services		(2,707,231)		(1,844,136)		(863,095)	
Change in Net Assets	\$	1,720,083	\$	495,622	\$	1,224,461	
Net Assets, Beginning of Year		2,409,424		1,913,802	_	495,622	
Net Assets, End of Year	<u>\$</u>	4,129,507	<u>\$</u>	2,409,424	\$	1,720,083	

FINANCIAL ANALYSIS OF THE DISTRICT'S GOVERNMENTAL FUNDS

The District's fund balance as of September 30, 2010, was \$1,588,139, a decrease of \$2,815,747 from the prior year. This decrease was primarily due to the use of note proceeds from prior years being expended in the current fiscal year.

GENERAL FUND BUDGETARY HIGHLIGHTS

The Board of Directors did not amend the budget during the current fiscal year. The District had a total negative variance for the year of \$2,767,923. The negative variance was primarily caused by capital outlay being more than budgeted due to the timing of the related progress payments. See page 29 for more details.

CAPITAL ASSETS

The District's investment in capital assets as of September 30, 2010, amounts to \$8,902,783 (net of accumulated depreciation). This investment in capital assets includes land, buildings, vehicles and equipment.

Capital assets events during the current fiscal year included the following:

Completed Projects:

- Birnham Woods Station 2
- Remodel Station 1
- Miscellaneous equipment for vehicles
- 2009 Chevy Truck
- 2010 Chevy Truck
- Office Furniture
- Generator for Station 1
- Generator for Station 3
- Three F-550 Trucks
- Two Ferrara Pumpers

Transfers from VFD:

- Three Fire Stations
- Four Vehicles and a Trailer

CAPITAL ASSETS (Continued)

Capital Assets At Year-End Net of Accumulated Depreciation

	2010	2009	Net Increase (Decrease)
Capital Assets Not Being Depreciated:			
Land and Land Improvements	\$ 1,220,939	\$ 1,214,275	\$ 6,664
Vehicles and Equipment	280,000		280,000
Construction in Progress		200,812	(200,812)
Capital Assets Net of Accumulated			, ,
Depreciation:			
Buildings and Improvements	4,381,800	46,165	4,335,635
Vehicles and Equipment	3,020,044	948,167	2,071,877
Total Net Capital Assets	\$ 8,902,783	<u>\$ 2,409,419</u>	<u>\$ 6,493,364</u>

Additional information on the District's capital assets can be found in Note 5 of this report.

LONG-TERM DEBT ACTIVITY

At the end of the current fiscal year, the District had total debt payable of \$6,409,618.

The changes in the debt position of the District during the fiscal year ended September 30, 2010, are summarized as follows:

Capital Leases Payable, October 1, 2009	\$	917,331
Add: Capital Lease Proceeds		2,264,263
Less: Capital Lease Principal Paid		172,705
Capital Leases Payable, September 30, 2010	<u>\$</u>	3,008,889
Notes Payable, October 1, 2009	\$	3,580,866
Less: Note Payable Principal Paid		180,137
Notes Payable, September 30, 2010	\$	3,400,729

CONTACTING THE DISTRICT'S FINANCIAL MANAGEMENT

This financial report is designed to provide a general overview of the District's finances. Questions concerning any of the information provided in this report or requests for additional information should be addressed to Montgomery County Emergency Services District No. 8, c/o Coveler & Katz, P.C., 820 Gessner, Suite 1710, Houston, TX 77024.

MONTGOMERY COUNTY EMERGENCY SERVICES DISTRICT NO. 8 STATEMENT OF NET ASSETS AND GOVERNMENTAL FUNDS BALANCE SHEET SEPTEMBER 30, 2010

-	Ge	neral Fund		Adjustments		et Assets
ASSETS						
Cash, Note 4	\$	68,053		\$	\$	68,053
Investments, Note 4		1,254,210				1,254,210
Cash with Montgomery County		367				367
Cash with Escrow Agents		616,243				616,243
Receivables:						
Property Taxes Receivable		82,839				82,839
Penalty and Interest on Delinquent Taxes		35,188				35,188
Accrued Interest		2,938				2,938
Land, Note 5				1,220,939		1,220,939
Capital Assets (Net of Accumulated						
Depreciation), Note 5				7,681,844		<u>7,681,844</u>
TOTAL ASSETS	\$	2,059,838	9	\$ 8,902,783	\$	10,962,621
LIABILITIES						
Accounts Payable	\$	329,692		\$	\$	329,692
Payroll Taxes Payable		23,980				23,980
Deferred Revenues:						
Property Taxes		82,839		(82,839)		
Penalty and Interest on Delinquent Taxes		35,188		(35,188)		
Accrued Interest Payable				69,824		69,824
Capital Leases Payable:						
Due Within One Year, Note 6				259,756		259,756
Due After One Year, Note 6				2,749,133		2,749,133
Notes Payable:				,		, ,
Due Within One Year, Note 7				189,498		189,498
Due After One Year, Note 7				3,211,231		3,211,231
TOTAL LIABILITIES	¢.	471 600		¢ 6261.415	¢	6 922 114
TOTAL LIABILITIES	\$	471,699	2	\$ 6,361,415	\$	6,833,114
FUND BALANCE/NET ASSETS						
FUND BALANCE						
Reserved for Capital Outlay	\$	368,266		\$ (368,266)	\$	
Undesignated-Unreserved		1,219,873		(1,219,873)		
TOTAL FUND BALANCE	<u>\$</u>	1,588,139	2	\$ (1,588,139)	\$	-0-
TOTAL LIABILITIES AND FUND BALANCE	<u>\$</u>	2,059,838				
NET ASSETS						
Invested in Capital Assets, Net of Related Debt				\$ 2,861,431	\$	2,861,431
Unrestricted			•	1,268,076	φ	1,268,076
			-		_	
TOTAL NET ASSETS			1	\$ 4,129,507	<u>\$</u>	4,129,507

MONTGOMERY COUNTY EMERGENCY SERVICE DISTRICT NO. 8 RECONCILIATION OF THE GOVERNMENTAL FUNDS BALANCE SHEET TO THE STATEMENT OF NET ASSETS SEPTEMBER 30, 2010

Total Fund Balance – Governmental Funds	\$	1,588,139
Amounts reported for governmental activities in the Statement of Net Assets are different because:		
Land used in governmental activities is not a financial resource and therefore is not reported as an asset in the governmental funds.		1,220,939
Capital assets used in governmental activities are not financial resources and therefore are not reported as assets in the governmental funds.		7,681,844
Deferred tax revenues for the 2009 and prior tax levies became part of recognized revenues in the governmental activities of the District.		82,839
Deferred penalty and interest revenues for the 2009 and prior tax levies became part of recognized revenues in the governmental activities of the District.		35,188
Accrued interest on long-term liabilities is not payable with current financial resources and therefore is not reported as a liability in the governmental funds.		(69,824)
Long-term liabilities are not due and payable in the current period and therefore are not reported as liabilities in the governmental funds. These liabilities at year end consist of:		
Capital Leases Payable Within One Year (259,756)		
Capital Leases Payable After One Year (2,749,133)		
Notes Payable Within One Year (189,498)		
Notes Payable After One Year (3,211,231)		<u>(6,409,618</u>)
Total Net Assets – Governmental Activities	<u>\$</u>	4,129,507

MONTGOMERY COUNTY EMERGENCY SERVICES DISTRICT NO. 8 STATEMENT OF ACTIVITIES AND GOVERNMENTAL FUNDS REVENUES, EXPENDITURES AND CHANGES IN FUND BALANCE FOR THE YEAR ENDED SEPTEMBER 30, 2010

	Ge	eneral Fund	A	djustments		atement of Activities
REVENUES Property Taxes Penalty and Interest Investment Revenues Grant Revenues, Note 8 Property De-Annexation Revenue Sale of Assets Miscellaneous Revenues	\$	2,590,378 23,866 16,204 74,987 115,721 74,000 41,540	\$	13,240 3,924 1,473,454	\$	2,603,618 27,790 16,204 74,987 115,721 74,000 1,514,994
TOTAL REVENUES	\$	2,936,696	\$	1,490,618	\$	4,427,314
Service Operations: District Services: Department Administration Department Operations Salaries and Benefits Accounting and Auditing Fees Appraisal District Fees Commissioner Fees Legal Fees Tax Assessor/Collector Fees	\$	263,639 170,294 1,406,870 46,953 19,296 6,750 27,561 2,572	\$		\$	263,639 170,294 1,406,870 46,953 19,296 6,750 27,561 2,572
Other Depreciation, Note 5 Capital Outlay Debt Service: Principal Interest		53,040 5,448,118 352,842 218,771		354,705 (5,374,614) (352,842) 63,276		53,040 354,705 73,504 282,047
TOTAL EXPENDITURES/EXPENSES	<u>\$</u>	8,016,706	\$	(5,309,475)	\$	2,707,231
EXCESS (DEFICIENCY) OF REVENUES OVER EXPENDITURES	<u>\$</u>	(5,080,010)	<u>\$</u>	5,080,010	\$	0
OTHER FINANCING SOURCES (USES) Capital Lease Proceeds, Note 6	\$	2,264,263	\$_	(2,264,263)	\$	-0-
NET CHANGE IN FUND BALANCE	\$	(2,815,747)	\$	2,815,747	\$	
CHANGE IN NET ASSETS				1,720,083		1,720,083
FUND BALANCE/NET ASSETS – OCTOBER 1, 2009		4,403,886	_	(1,994,462)		2,409,424
FUND BALANCE/NET ASSETS – SEPTEMBER 30, 2010	\$	1,588,139	<u>\$</u>	2,541,368	<u>\$</u>	4,129,507

MONTGOMERY COUNTY EMERGENCY SERVICES DISTRICT NO. 8 RECONCILIATION OF THE GOVERNMENTAL FUNDS STATEMENT OF REVENUES, EXPENDITURES AND CHANGES IN FUND BALANCE TO THE STATEMENT OF ACTIVITIES FOR THE YEAR ENDED SEPTEMBER 30, 2010

Net Change in Fund Balance – Governmental Funds	\$ (2,815,747)
Amounts reported for governmental activities in the Statement of Activities are different because:	
Governmental funds report property tax revenues when collected. However, in the Statement of Activities, revenues are recorded in the accounting period for which the taxes are assessed.	13,240
Governmental funds report delinquent tax penalty and interest when collected. However, in the Statement of Net Assets, revenues are recorded when the penalty and interest are assessed.	3,924
Governmental funds do not account for non-financial transfers from other entities. However, in the Statement of Net Assets, capital assets transferred from the fire department are recorded in the Statement of Activities.	1,473,454
Governmental funds do not account for depreciation. However, in the Statement of Net Assets, capital assets are depreciated and depreciation expense is recorded in the Statement of Activities.	(354,705)
Governmental funds report capital assets as expenditures in the period purchased. However, in the Statement of Net Assets, capital assets are increased by new purchases that meet the capitalization threshold. All other purchases are expensed in the Statement of Activities.	5,374,614
Governmental funds report capital lease and note principal payments as expenditures. However, in the Statement of Net Assets, principal payments decrease long-term liabilities and the Statement of Activities is not affected.	352,842
Governmental funds report interest payments on capital leases and notes as expenditures in the year paid. However, in the Statement of Net Activities, interest is accrued through fiscal year end.	(63,276)
Governmental funds report capital lease proceeds as an other financing source. However, in the Statement of Net Assets, capital lease proceeds are reported as a long-term liability and the Statement of Activities is not affected.	(2,264,263)
Change in Net Assets – Governmental Activities	<u>\$ 1,720,083</u>

NOTE 1. CREATION OF DISTRICT

Montgomery County Emergency Services District No. 8, located in Montgomery County, Texas (the "District"), was created as a political subdivision of the State of Texas under the provision of Section 48-e of Article III of the State Constitution in accordance with Title 44, Article 2351a-6 of The Revised Civil Statutes of the State of Texas. The District was originally created as a rural fire prevention district and confirmed by voters at an election held November 3, 1987. Effective October 11, 1997, by the vote of the taxpayers at an election held on September 6, 1997, the District was converted to an emergency services district. The purpose of the District is to protect life and property from fire and to conserve natural resources. The District operates under Chapter 775 of the Health and Safety Code.

The District is governed by a Board of Commissioners consisting of five individuals residing within the District who are appointed by Montgomery County. The Board of Commissioners sets the policies of the District.

NOTE 2. SIGNIFICANT ACCOUNTING POLICIES

The accompanying basic financial statements have been prepared in accordance with accounting principles generally accepted in the United States of America as promulgated by the Governmental Accounting Standards Board.

The Governmental Accounting Standards Board has established the criteria for determining whether or not a given entity is a component unit. The criteria are: (1) is the potential component unit a legally separate entity, (2) does the primary government appoint a voting majority of the potential component unit's board, (3) is the primary government able to impose its will on the potential component unit, (4) is there a financial benefit or burden relationship. The District was created as an independent municipality. The District does not meet the criteria for inclusion as a component unit of any entity nor does any other entity meet the component unit criteria for inclusion in the District's basic financial statements.

Financial Statement Presentation

These financial statements have been prepared in accordance with Governmental Accounting Standards Board (GASB) Statement No. 34-Basic Financial Statements and Management's Discussion and Analysis-for State and Local Governments.

NOTE 2. SIGNIFICANT ACCOUNTING POLICIES (Continued)

Financial Statement Presentation (Continued)

GASB Statement No. 34 established standards for external financial reporting for all state and local government entities, which include a requirement for a Statement of Net Assets and a Statement of Activities. It requires the classification of net assets into three components: Invested in Capital Assets, Net of Related Debt; Restricted; and Unrestricted. These classifications are defined as follows:

- Invested in Capital Assets, Net of Related Debt This component of net assets consists of capital assets, including restricted capital assets, net of accumulated depreciation and reduced by the outstanding balances of any bonds, mortgages, notes, or other borrowings that are attributable to the acquisition, construction, or improvements of those assets.
- Restricted Net Assets This component of net assets consists of external constraints placed on the use of net assets imposed by creditors (such as through debt covenants), grantors, contributors, or laws or regulation of other governments or constraints imposed by law through constitutional provisions or enabling legislation.
- Unrestricted Net Assets This component of net assets consists of net assets that do not meet the definition of "Restricted" or "Invested in Capital Assets, Net of Related Debt."

When both restricted and unrestricted resources are available for use, generally it is the District's policy to use restricted resources first.

Government-Wide Financial Statements

The Statement of Net Assets and the Statement of Activities display information about the District as a whole. The District's Statement of Net Assets and Statement of Activities are combined with the governmental fund financial statements. The District is viewed as a special-purpose government and has the option of combining these financial statements.

The Statement of Net Assets is reported by adjusting the governmental fund types to report on the full accrual basis, economic resource basis, which recognizes all long-term assets and receivables as well as long-term debt and obligations. Any amounts recorded due to and due from other funds are eliminated in the Statement of Net Assets.

NOTE 2. SIGNIFICANT ACCOUNTING POLICIES (Continued)

Government-Wide Financial Statements (Continued)

The Statement of Activities is reported by adjusting the governmental fund types to report only items related to current year revenues and expenditures. Items such as capital outlay are allocated over their estimated useful lives as depreciation expense. Internal activities between governmental funds, if any, are eliminated by adjustment to obtain net total revenue and expense in the government-wide Statement of Activities.

Fund Financial Statements

As discussed above, the District's fund financial statements are combined with the government-wide statements. The fund statements include a Balance Sheet and Statement of Revenues, Expenditures and Changes in Fund Balance.

Governmental Funds

The District has one governmental fund which is considered to be a major fund.

<u>General Fund</u> - To account for resources not required to be accounted for in another fund, property tax revenues, costs and general expenditures.

Basis of Accounting

The District uses the modified accrual basis of accounting for governmental fund types. The modified accrual basis of accounting recognizes revenues when both "measurable and available." Measurable means the amount can be determined. Available means collectable within the current period or soon enough thereafter to pay current liabilities. The District considers revenue reported in governmental funds to be available if they are collectable within 60 days after year end. Also, under the modified accrual basis of accounting, expenditures are recorded when the related fund liability is incurred, except for principal and interest on long-term debt, which are recognized as expenditures when payment is due.

Property taxes considered available by the District and included in revenue include taxes collected during the year and taxes collected after year-end, which were considered available to defray the expenditures of the current year. Deferred tax revenues are those taxes which the District does not reasonably expect to be collected soon enough in the subsequent period to finance current expenditures.

NOTE 2. SIGNIFICANT ACCOUNTING POLICIES (Continued)

Cash and Cash Equivalents

Cash and cash equivalents include all amounts in checking accounts, money market accounts, savings accounts, cash with Montgomery County and cash in restricted escrow accounts. All accounts are reflected at cost which the District considers to be fair value.

Capital Assets

Capital assets, which include land, buildings, emergency vehicles and equipment, are reported in the government-wide Statement of Net Assets. All capital assets are valued at historical cost or estimated historical cost if actual historical cost is not available. Donated assets are valued at their fair market value on the date donated. Repairs and maintenance are recorded as an expenditure in the governmental fund incurred and as an expense in the government-wide Statement of Activities. Capital asset additions, improvements and preservation costs that extend the life of an asset are capitalized and depreciated over the estimated useful life of the asset after completion.

Personal tangible assets are capitalized if they have an original cost of \$500 or more and a useful life of at least two years. All other capital assets are capitalized if they have an original cost of \$5,000 or more and a useful life of at least two years. Depreciation is calculated on each class of depreciable property using no salvage value and the straight-line method of depreciation. Estimated useful lives are as follows:

	Years
Buildings and Improvements	5-40
Vehicles and Equipment	5-15

Budgeting

In compliance with governmental accounting principles, the Board of Commissioners annually adopts an unappropriated budget for the General Fund. The budget was not amended during the current fiscal year.

Pensions

Payments are made into the social security system for employees. The Internal Revenue Service has determined that fees of office received by Commissioners are considered to be wages subject to federal income tax withholding for payroll tax purposes only. See Note 9 for the District's defined benefit plan.

NOTE 2. SIGNIFICANT ACCOUNTING POLICIES (Continued)

Measurement Focus

Measurement focus is a term used to describe which transactions are recognized within the various financial statements. In the government-wide Statement of Net Assets and Statement of Activities, the governmental activities are presented using the economic resources measurement focus. The accounting objectives of this measurement focus are the determination of operating income, changes in net assets, financial position, and cash flows. All assets and liabilities associated with the activities are reported. Fund equity is classified as net assets.

Governmental fund types are accounted for on a spending or financial flow measurement focus. Accordingly, only current assets and current liabilities are included on the Balance Sheet, and the reported fund balances provide an indication of available spendable or appropriable resources. Operating statements of governmental fund types report increases and decreases in available spendable resources. Fund balances are included on the Balance Sheet as follows:

Reserved:

To indicate fund equity which is legally segregated for a specific future use.

Unreserved:

Designated - To indicate fund equity for which the District has made tentative plans.

Undesignated - To indicate fund equity which is available for use in future periods.

Accounting Estimates

The preparation of financial statements in conformity with accounting principles generally accepted in the United States of America requires management to make estimates and assumptions that affect the reported amount of assets and liabilities and disclosure of contingent assets and liabilities at the date of the financial statements and the reported amounts of revenues and expenditures during the reporting period. Actual results could differ from those estimates.

Subsequent Events

In preparing these financial statements, Management has evaluated and disclosed all material subsequent events through May 23, 2011, which is the date these statements were available to be issued.

NOTE 3. TAX LEVY

The voters of the District approved the levy and collection of an ad valorem tax not to exceed \$0.10 per \$100 of assessed valuation of taxable property within the District. During the year ended September 30, 2010, the District levied an ad valorem tax at the rate of \$0.0762 per \$100 of assessed valuation, which resulted in a tax levy of \$2,611,365 on the adjusted taxable valuation of \$3,411,965,089 for the 2009 tax year.

The District's tax calendar is as follows:

Levy Date - Before the later of September 30 or the 60th day after receipt of certified

tax roll.

Lien Date - January 1.

Due Date - Not later than January 31.

Delinquent Date - February 1, at which time the taxpayer is liable for penalty and interest.

NOTE 4. DEPOSITS AND INVESTMENTS

Deposits

Custodial credit risk is the risk that, in the event of the failure of a depository financial institution, a government will not be able to recover deposits or will not be able to recover collateral securities that are in the possession of an outside party. The District's deposit policy for custodial credit risk requires compliance with the provisions of Texas statutes.

Texas statutes require that any cash balance in any fund shall, to the extent not insured by the Federal Deposit Insurance Corporation or its successor, be continuously secured by a valid pledge to the District of securities eligible under the laws of Texas to secure the funds of the District, having an aggregate market value, including accrued interest, at all times equal to the uninsured cash balance in the fund to which such securities are pledged. At fiscal year end, the carrying amount of the District's deposits was \$1,218,053 and the bank balance was \$1,255,537. The bank balance was covered by federal depository insurance.

The carrying values of the deposits are included in the Governmental Funds Balance Sheet and the Statement of Net Assets at September 30, 2010, as listed below:

	Cash	Certificates of Deposit	Total	
GENERAL FUND	\$ 68,053	<u>\$ 1,150,000</u>	<u>\$ 1,218,053</u>	

NOTE 4. DEPOSITS AND INVESTMENTS (Continued)

Investments

Under Texas law, the District is required to invest its funds under written investment policies that primarily emphasize safety of principal and liquidity and that address investment diversification, yield, maturity, and the quality and capability of investment management, and all District funds must be invested in accordance with the following investment objectives: understanding the suitability of the investment to the District's financial requirements, first; preservation and safety of principal, second; liquidity, third; marketability of the investments if the need arises to liquidate the investment before maturity, fourth; diversification of the investment portfolio, fifth; and yield, sixth. The District's investments must be made "with judgment and care, under prevailing circumstances, that a person of prudence, discretion, and intelligence would exercise in the management of the person's own affairs, not for speculation, but for investment, considering the probable safety of capital and the probable income to be derived." No person may invest District funds without express written authority from the Board of Commissioners.

Texas statutes include specifications for and limitations applicable to the District and its authority to purchase investments as defined in the Public Funds Investment Act. Authorized investments are summarized as follows: (1) obligations of the United States or its agencies and instrumentalities, (2) direct obligations of the State of Texas or its agencies and instrumentalities, (3) certain collateralized mortgage obligations, (4) other obligations, the principal of and interest on which are unconditionally guaranteed or insured by the State of Texas or the United States or its agencies and instrumentalities, (5) certain A rated or higher obligations of states, agencies, counties, cities, and other political subdivisions of any state, (6) bonds issued, assumed or guaranteed by the State of Israel, (7) insured or collateralized certificates of deposit, (8) certain fully collateralized repurchase agreements secured by delivery, (9) certain bankers' acceptances with limitations, (10) commercial paper rated A-1 or P-1 or higher and a maturity of 270 days or less, (11) no-load money market mutual funds and no-load mutual funds with limitations, (12) certain guaranteed investment contracts, (13) certain qualified governmental investment pools and (14) a qualified securities lending program.

All investments are recorded at cost, which the District considers to be fair value. The District invests in TexPool, an external investment pool that is not SEC-registered. The State Comptroller of Public Accounts of the State of Texas has oversight of the pool. Federated Investors manage the daily operations of the pool under a contract with the Comptroller. The fair value of the District's position in the pool is the same as the value of pool shares.

NOTE 4. DEPOSITS AND INVESTMENTS (Continued)

Investments (Continued)

As of September 30, 2010, the District had the following investments and maturities:

			Maturitie	s in Years	
Fund and Investment Type	Fair Value	Less Than	1-5	6-10	More Than 10
GENERAL FUND - TexPool Certificates of Deposit	\$ 104,210 	\$ 104,210 	\$	\$	\$
TOTAL INVESTMENTS	\$ 1,254,210	<u>\$ 1,254,210</u>	\$ -0-	\$ -0-	\$0

Credit risk is the risk that the issuer or other counterparty to an investment will not fulfill its obligations. At September 30, 2010, the District's investment in TexPool was rated "AAAm" by Standard and Poor's.

Interest rate risk is the risk that changes in interest rates will adversely affect the fair value of an investment. The District considers the investment in Texpool to have a maturity of less than one year due to the fact the share positions can usually be redeemed each day at the discretion of the District, unless there has been a significant change in value.

NOTE 5. CAPITAL ASSETS

Capital asset activity for the year ended September 30, 2010:

	October 1, 2009	Increases	Decreases	September 30, 2010
Capital Assets Not Being Depreciated				
Land and Land Improvements Vehicles and Equipment	\$ 1,214,275	\$ 6,664 280,000	\$	\$ 1,220,939 280,000
Construction in Progress Total Capital Assets Not Being	200,812	5,374,614	5,575,426	
Depreciated	<u>\$ 1,415,087</u>	\$ 5,661,278	\$ 5,575,426	\$ 1,500,939
Capital Assets Subject to Depreciation				
Buildings and Improvements Vehicles and Equipment	\$ 47,546 1,333,593	\$ 4,370,104 2,392,113	\$	\$ 4,417,650 3,725,706
Total Capital Assets Subject to Depreciation	\$ 1,381,139	\$ 6,762,217	\$ -0-	\$ 8,143,356
Less Accumulated Depreciation Buildings and Improvements Vehicles and Equipment	\$ 1,381 385,426	\$ 34,469 320,236	\$	\$ 35,850
Total Accumulated Depreciation	\$ 386,807	\$ 354,705	\$ -0	\$ 741,512

NOTE 5. CAPITAL ASSETS (Continued)

	October 1, 2009	Increases	Decreases	September 30, 2010
Total Depreciable Capital Assets, Net of Accumulated Depreciation	\$ 994,332	\$ 6,407,512	\$ -0-	\$ 7,401,844
Total Capital Assets, Net of Accumulated Depreciation	<u>\$ 2,409,419</u>	<u>\$ 12,068,790</u>	<u>\$ 5,575,426</u>	\$ 8,902,783

NOTE 6. CAPITAL LEASES

On April 5, 2006, the District entered into an equipment lease-purchase agreement to finance the acquisition of a new 2006 Pierce Pumper. The financed amount is \$412,000 with Wells Fargo Brokerage Services, LLC with an incremental borrowing rate of 4.20%. Twenty quarterly payments of \$22,943.34 are due beginning April 5, 2006, and ending April 5, 2011. Assets under this lease totaled \$411,703 at September 30, 2010. Accumulated depreciation through September 30, 2010, totaled \$159,590. During the current fiscal year, the District recorded principal and interest expenditures of \$86,661 and \$5,112, respectively, related to this agreement.

On July 24, 2007, the District entered into an equipment lease-purchase agreement to finance the acquisition of a new 2008 Pierce Dash Ladder Truck. The financed amount is \$830,000 with Wells Fargo Brokerage Services, LLC with an incremental borrowing rate of 4.66%. Forty quarterly payments of \$26,077.39 are due beginning October 24, 2007, and ending July 24, 2017. Assets under this lease totaled \$842,739 at September 30, 2010. Accumulated depreciation through September 30, 2010, totaled \$318,620. During the current fiscal year, the District recorded principal and interest expenditures of \$73,272 and \$31,038, respectively, related to this agreement.

On July 15, 2009, the District entered into an equipment lease-purchase agreement to finance the acquisition of a 2009 Chevy Tahoe 4-wheel drive special service package vehicle including emergency service equipment. The financed amount is \$70,000 with Wells Fargo Brokerage Services, LLC with an incremental borrowing rate of 4.54%. Ten semi-annual payments of \$7,903.35 are due beginning January 15, 2010, and ending July 15, 2014. Assets under this lease totaled \$70,604 at September 30, 2010. Accumulated depreciation through September 30, 2010, was \$19,460. During the current fiscal year, the District recorded principal and interest expenditures of \$12,772 and \$3,035, respectively, related to this agreement.

NOTE 6. CAPITAL LEASES (Continued)

On January 8, 2010, the District entered into an equipment lease-purchase agreement to finance the acquisition of two fire trucks and related equipment. The financed amount is \$2,029,263 with Wells Fargo Securities, LLC with an incremental borrowing rate of 4.298%. Thirty-six quarterly payments of \$70,504.06 are due beginning January 15, 2011, and ending October 15, 2019. Assets under this lease totaled \$2,021,367 at September 30, 2010. Accumulated depreciation through September 30, 2010, was \$110,042.

On September 24, 2010, the District entered into an equipment lease-purchase agreement to finance the acquisition of a 2004 Smeal Pumper Tanker and a 2011 Chevrolet 2500HD 4x4 crew cab and miscellaneous equipment. The financed amount is \$235,000 with Houston Community Bank, N.A. with an incremental borrowing rate of 4.34%. Thirty-two quarterly payments of \$8,731.63 are due beginning December 24, 2010, and ending September 24, 2018. The vehicles and equipment were ordered subsequent to year end.

Proceeds from the capital leases were deposited into Wells Fargo money market mutual fund escrow accounts and Houston Community escrow account. The District drew down payments to fund construction draws and equipment. The balance in the escrow accounts at September 30, 2010, is \$255,955.

The following is a summary of transactions regarding capital leases payable for the year ended September 30, 2010:

Capital Leases Payable, October 1, 2009	\$	917,331
Add: Capital Lease Proceeds		2,264,263
Less: Capital Lease Principal Paid		172,705
Capital Leases Payable, September 30, 2010	<u>\$</u>	3,008,889
Capital Leases Payable:		
Due Within One Year	\$	259,756
Due After One Year		2,749,133
Capital Leases Payable, September 30, 2010	<u>\$</u>	3,008,889

The following is a schedule of future minimum lease payments under the capital leases as of September 30, 2010. The obligations of the District contain a non-appropriation provision.

NOTE 6. CAPITAL LEASES (Continued)

Fiscal Year	Principal	Interest	Total	
2011	\$ 259,756	\$ 175,846	\$ 435,602	
2012	322,223	115,126	437,349	
2013	336,640	100,708	437,348	
2014	351,704	85,645	437,349	
2015	351,456	70,087	421,543	
2016-2020	1,387,110	<u>126,186</u>	<u>1,513,296</u>	
	\$ 3,008,889	<u>\$ 673,598</u>	\$ 3,682,487	

NOTE 7. NOTES PAYABLE

On October 12, 2007, the District entered into a \$3,000,000 real estate note with Wells Fargo Brokerage Services, LLC to finance the acquisition of land and construction costs for a new fire station at Birnham Woods (Station No. 2). The note bears interest at the rate of 4.899% per annum. The District will make 60 quarterly payments of \$70,893.53 beginning September 30, 2008, and ending September 30, 2023. During the current fiscal year, the District recorded principal and interest expenditures of \$146,077 and \$137,497, respectively, related to this note.

On September 30, 2009, the District entered into a \$720,000 construction loan agreement to add to the previous \$3,000,000 financing of the new fire station at Birnham Woods. The note bears interest at the rate of 5.95% per annum. The District will make 56 quarterly payments of \$19,037.24 beginning December 30, 2009, and ending September 30, 2023. During the current fiscal year, the District recorded principal and interest expenditures of \$34,060 and \$42,089, respectively, related to this note.

Proceeds from the notes are maintained in Wells Fargo money market mutual fund escrow accounts. The District drew down payments to pay off the land note at Capital Bank, to pay closing costs and to fund construction draws. The balance in the escrow accounts at September 30, 2010, is \$360,288.

The following is a summary of transactions regarding notes payable for the year ended September 30, 2010:

Notes Payable, October 1, 2009	\$	3,580,866
Less: Note Payable Principal Paid	_	180,137
Notes Payable, September 30, 2010	\$	3,400,729

NOTE 7. NOTES PAYABLE (Continued)

Notes Payable:

 Due Within One Year
 \$ 189,498

 Due After One Year
 3,211,231

 Notes Payable, September 30, 2010
 \$ 3,400,729

As of September 30, 2010, debt service requirements on the note are as follows:

Fiscal Year	Principal	Interest	<u>Total</u>	
2011	\$ 189,498	\$ 170,226	\$ 359,724	
2012	199,348	160,375	359,723	
2013	209,714	150,009	359,723	
2014	220,624	139,099	359,723	
2015	232,104	127,619	359,723	
2016-2020	1,354,934	443,681	1,798,615	
2021-2023	994,507	<u>84,662</u>	1,079,169	
	<u>\$ 3,400,729</u>	<u>\$ 1,275,671</u>	<u>\$ 4,676,400</u>	

NOTE 8. GRANT REVENUE

The District was awarded a grant under the FY 2009 Assistance to Fire fighters Grant Program. These are federal funds from FEMA and the Department of Homeland Security. The approved project costs total to \$144,000. The federal share is 90% or \$129,000 and the District's share is 10% or \$14,400. The period of performance starts April 2, 2010, and ends April 1, 2011. During the current fiscal year, the District received \$74,987 of grant revenue to purchase a generator for Station 3, vehicle emission exhaust removal systems for Stations 1 and 3 and a water district tap for a sprinkler system at Station 1.

NOTE 9. PENSION PLAN

Plan Description

Effective July 1, 2010, the District provides retirement, disability, and death benefits for all of its full-time employees through a nontraditional defined benefit pension plan in the statewide Texas County and District Retirement System ("TCDRS"). The Board of Trustees of TCDRS is responsible for the administration of the statewide agent multiple-employer public employee retirement system consisting of approximately 586 nontraditional defined benefit pension plans. TCDRS in the aggregate issues a comprehensive annual financial report (CAFR) on a calendar year basis. The CAFR is available upon written request from the TCDRS Board of Trustees at P. O. Box 2034, Austin, Texas 78768-2034.

NOTE 9. PENSION PLAN (Continued)

Plan Description (Continued)

The plan provisions are adopted by the governing body of the employer, within the options available in the Texas state statutes governing TCDRS (TCDRS Act). Members can retire at ages 60 and above with 8 or more years of service, with 30 years of service regardless of age, or when the sum of their age and years of service equals 75 or more. Members are vested after 8 years of service but must leave their accumulated contributions in the plan to receive any employer-financed benefit. Members who withdraw their personal contributions in a lump sum are not entitled to any amounts contributed by their employer.

Benefit amounts are determined by the sum of the employee's contributions to the plan, with interest, and employer-financed monetary credits. The level of these monetary credits is adopted by the governing body of the District within the actuarial constraints imposed by the TCDRS Act so that the resulting benefits can be expected to be adequately financed by the District's commitment to contribute. At retirement, death, or disability, the benefit is calculated by converting the sum of the employee's accumulated contributions and the employer-financed monetary credits to a monthly annuity using annuity purchase rates prescribed by the TCDRS Act.

Funding Policy

The District has elected the annually determined contribution rate (ADCR) plan provisions of the TCDRS Act. The plan is funded by monthly contributions from both employee members and the District based on the covered payroll of employee members. Under the TCDRS Act, the contribution rate of the District is actuarially determined annually.

The District contributed using an actuarially determined rate of 4.09%. The contribution rate payable by the employee members for calendar year 2010 is 7.0% as adopted by the governing body of the District. The employee contribution rate and the District contribution rate may be changed by the governing body of the District within the options available in the TCDRS Act.

Annual Pension Cost

For the District's accounting year ending September 30, 2010, the annual pension cost for the TCDRS plan for its employees was \$23,024, and employee contributions were \$13,452.

The annual required contributions were actuarially determined as a percent of the covered payroll of the participating employees, and were in compliance with the GASB Statement No. 27, Accounting for Pensions by State and Local Governmental Employees, parameters based on the actuarial valuations as of December 31, 2010, the basis for determining the contribution rates for calendar year 2011. The December 31, 2010 actuarial valuation is the most recent valuation.

NOTE 9. PENSION PLAN (Continued)

	Actuarial Valuation Information
Actuarial valuation date	12/31/10
Actuarial cost method	Entry Age
Amortization method	Level Percentage
Amortization period	20
Asset valuation method	12/31/10 SAF: 10- year smoothed value ESF: Fund Value
Actuarial Assumptions: Investment return ¹	8.00%
Projected salary increases ¹ Inflation	4.0% 3.50%
Cost-of-living adjustments	0.00%

¹ Includes inflation at the stated rate.

Trend Information for the Retirement Plan for the Employees of the District

Accounting Year Ending	Annual Pension Cost (APC)		Percentage of APC Contributed	 Pension igation
December 31, 2010	\$	25,819	93%	\$ 5,160

NOTE 9. PENSION PLAN (Continued)

Annual Pension Cost (Continued)

Schedule of Funding Progress for the Retirement Plan for the Employees of the District

Actuarial Valuation Date	Actuarial Value of Assets (a)	Actuarial Accrued Liability (AAL) (b)	Overfunded (Unfunded) AAL (UAAL) (b – a)	Funded Ratio (a/b)	Annual Covered Payroll ¹ (c)	UAAL as a Percentage of covered Payroll ((b-a) /c)
12/31/10	69,037	74,197	5,160	93.046%	631,271	8.17%

The annual covered payroll is based on the employee contributions received by TCDRS for the year ending with the valuation date.

NOTE 10. MONTGOMERY COUNTY HOSPITAL DISTRICT AGREEMENT

On September 30, 2009, the District entered into a lease agreement with Montgomery County Hospital District ("MCHD") for housing facilities at 335 Volunteer Lane to accommodate one EMS ambulance and related EMS crew personnel. The initial term of this agreement is 12 months, and provided that MCHD is not in default in performance, MCHD shall have the option to renew this agreement for an additional six months.

The District will be solely responsible for maintenance, upkeep, and repairs to the EMS station. The District is not required to make the improvements or repairs to the EMS station, except repairs as may be needed for normal maintenance operations.

MCHD agrees to pay the District rent of \$800 per month. The first payment is due on October 1, 2009 and terminates on September 30, 2010. As of September 30, 2010, the District recorded revenue of \$9,600 related to this lease.

NOTE 11. RISK MANAGEMENT

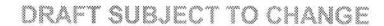
The District is exposed to various risks of loss related to torts; theft of, damage to and destruction of assets; and errors and omissions. The District carries a commercial bond for its Treasurer. The District participates in the Texas Municipal League Intergovernmental Risk Pool ("TML") to provide general, auto and errors and omissions liability coverage. The District, along with other participating entities, contributes annual amounts determined by TML's management. As claims arise, they are submitted and paid by TML. During the current fiscal year, the District's net contribution to the fund for this insurance coverage was \$26,906. There have been no significant reductions in coverage from the prior year and settlements have not exceeded coverage in the past three years.



NOTE 12. SUBSEQUENT EVENT - SALES TAX ELECTION

In accordance with chapter 775 of the Health and Safety Code, the District is authorized to adopt and impose a sales and use tax if authorized by a majority of the qualified voters of the District. The election to adopt a sales and use tax is governed by the provision of Subchapter E, Chapter 323 of the Tax Code.

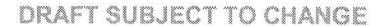
On May 14, 2011, the voters of the District ap	proved the establishment and adoption of a sales
and use tax of up to a maximum of one percent.	. On May, the Board set a local sales and
use tax of one percent on all applicable sales	s and uses within the boundaries of the District,
effective .	



MONTGOMERY COUNTY EMERGENCY SERVICES DISTRICT NO. 8 REQUIRED SUPPLEMENTARY INFORMATION SEPTEMBER 30, 2010

MONTGOMERY COUNTY EMERGENCY SERVICES DISTRICT NO. 8 SCHEDULE OF REVENUES, EXPENDITURES AND CHANGES IN FUND BALANCE - BUDGET AND ACTUAL - GENERAL FUND FOR THE YEAR ENDED SEPTEMBER 30, 2010

	Original and Final Budget	Actual	Variance Positive (Negative)
REVENUES			
Property Taxes	\$ 2,395,736	\$ 2,590,378	\$ 194,642
Penalty and Interest	35	23,866	23,831
Investment Revenues	27,200	16,204	(10,996)
Grant Revenues		74,987	74,987
Property De-Annexation Revenue		115,721	115,721
Sale of Assets		74,000	74,000
Miscellaneous Revenues	9,600	41,540	<u>31,940</u>
TOTAL REVENUES	<u>\$ 2,432,571</u>	\$ 2,936,696	\$ 504,125
EXPENDITURES			
Service Operations:			
District Services:			
Department Administration	\$ 277,100	\$ 263,639	\$ 13,461
Department Operations	169,005	170,294	(1,289)
Salaries and Benefits	1,371,300	1,406,870	(35,570)
Accounting and Auditing Fees	28,000	46,953	(18,953)
Appraisal District Fees	18,350	19,296	(946)
Commissioner Fees	15,000	6,750	8,250
Legal Fees	20,000	27,561	(7,561)
Tax Assessor/Collector Fees	·	2,572	(2,572)
Other	85,177	53,040	32,137
Capital Outlay	,	5,448,118	(5,448,118)
Debt Service:		, ,	() , , ,
Principal	318,781	352,842	(34,061)
Interest	177,682	218,771	(41,089)
TOTAL EXPENDITURES	\$ 2,480,395	\$ 8,016,706	<u>\$ (5,536,311)</u>
EXCESS (DEFICIENCY) OF REVENUES OVER			
EXPENDITURES	<u>\$ (47,824)</u>	\$ (5,080,010)	<u>\$ (5,032,186)</u>
OTHER FINANCING SOURCES (USES)			
Capital Lease Proceeds	\$ -0-	\$ 2,264,263	<u>\$ 2,264,263</u>
NET CHANGE IN FUND BALANCE	\$ (47,824)	\$ (2,815,747)	\$ (2,767,923)
FUND BALANCE – OCTOBER 1, 2009	4,403,886	4,403,886	. <u>.</u>
FUND BALANCE – SEPTEMBER 30, 2010	<u>\$ 4,356,062</u>	<u>\$ 1,588,139</u>	\$ (2,767,923)



MONTGOMERY COUNTY EMERGENCY SERVICES DISTRICT NO. 8 OTHER SUPPLEMENTARY INFORMATION SEPTEMBER 30, 2010

MONTGOMERY COUNTY EMERGENCY SERVICES DISTRICT NO. 8 STATEMENT OF CASH FLOWS – GENERAL FUND FOR THE YEAR ENDED SEPTEMBER 30, 2010

CASH FLOWS FROM OPERATING ACTIVITIES	
Tax Receipts (Including penalty and interest) collected by Montgomery County	\$ 2,614,244
Grant Revenues	148,987
Miscellaneous Revenues	157,261
Cash Payments for Salaries and Benefits	(1,401,952)
Cash Payments to Operating Activities	(284,992)
NET CASH PROVIDED (USED) BY OPERATING ACTIVITIES	<u>\$ 1,233,548</u>
CASH FLOWS FROM CAPITAL AND RELATED FINANCING	
ACTIVITIES	
Capital Lease Proceeds	\$ 2,264,263
Purchase of Capital Assets	(5,448,118)
Note Payments	(359,723)
Capital Lease Payments	(211,891)
NET CASH PROVIDED (USED) BY CAPITAL AND RELATED	
FINANCING ACTIVITIES	<u>\$ (3,755,469)</u>
CASH FLOWS FROM INVESTING ACTIVITIES	
Receipts of Interest	\$ 16,703
-	y 20,700 .
NET INCREASE (DECREASE) IN CASH	\$ (2,505,218)
CASH AND CASH EQUIVALENTS – OCTOBER 1, 2009	4,444,091
CASH AND CASH EQUIVALENTS - OCTOBER 1, 2009	
CASH AND CASH EQUIVALENTS – SEPTEMBER 30, 2010	<u>\$ 1,938,873</u>
RECONCILIATION OF NET CHANGE IN FUND BALANCE TO CASH	
PROVIDED (USED) BY OPERATING ACTIVITIES	
Net Change in Fund Balance	\$ (2,815,747)
Adjustments to reconcile net change in fund balance to net cash provided (used)	
by operating activities:	
Add Back Capital Asset Purchases	5,448,118
Add Back Debt Service Payments	571,614
Delete Investment Revenues	(16,703)
Delete Capital Lease Proceeds	(2,264,263)
Decrease (Increase) in Receivables	(16,030)
Decrease (Increase) in Prepaid Costs	51,135
Increase (Decrease) in Payables Increase (Decrease) in Deferred Revenues	258,263
increase (Decrease) in Deterred Revenues	<u>17,161</u>
NET CASH PROVIDED (USED) BY OPERATING ACTIVITIES	<u>\$ 1,233,548</u>
Cash	\$ 68,053
Investments	1,254,210
Cash with Montgomery County	367
Cash with Escrow Agents	616,243
Total Cash and Cash Equivalents	<u>\$ 1,938,873</u>

See accompanying independent auditor's report.

MONTGOMERY COUNTY EMERGENCY SERVICES DISTRICT NO. 8 SCHEDULE OF INSURANCE AND BONDING COVERAGE SEPTEMBER 30, 2010

	From	Amount of	
Type of Coverage	To	Coverage	Insurer/Name
Type of Coverage	10	Coverage	Insur CI/Ivame
PUBLIC OFFICIAL BOND	04/08/10		Harford Casualty
Rodney Otto, Treasurer	04/08/11	\$ 100,000	Insurance Company
BLANKET EMPLOYEE	10/01/09		American Alternative
DISHONESTY BOND	10/01/10		Insurance Corporation
Blanket Bond		\$ 100,000	
Specific Excess on Treasurer		300,000	
GENERAL LIABILITY	10/01/09	\$ 1,000,000	Texas Municipal
	10/01/10		League 1
			Intergovernmental Risk
			Pool
GENERAL LIABILITY	10/01/09		American Alternative
General Aggregate	10/01/10	\$ 3,000,000	Insurance Corporation
Products/Completed Operations		3,000,000	
Personal and Advertising Injury		1,000,000	
Per Occurrence		1,000,000	
Medical Expense (any one		5,000	
person)	10/04/00		
UMBRELLA LIABILITY	10/01/09	# 2 000 000	American Alternative
General Aggregate Each Occurrence	10/01/10	\$ 2,000,000	Insurance Corporation
Each Occurrence		1,000,000	
ERRORS AND OMISSIONS	10/01/09	\$ 1,000,000	Texas Municipal
	10/01/10		League
			Intergovernmental Risk
			Pool
MANAGEMENT LIABILITY	10/01/09		American Alternative
General Aggregate	10/01/10	\$ 3,000,000	Insurance Corporation
Each Occurrence		1,000,000	
AUTOMOBILE LIABILITY	10/01/09	\$ 500,000	Texas Municipal
	10/01/10		League
			Intergovernmental Risk
			Pool
COMMERCIAL AUTO	10/01/09		American Alternative
Liability-Combined Single Limit	10/01/10	\$ 1,000,000	Insurance Corporation
Physical Damage		Agreed Value	

See accompanying independent auditor's report.

MONTGOMERY COUNTY EMERGENCY SERVICES DISTRICT NO. 8 SCHEDULE OF INSURANCE AND BONDING COVERAGE SEPTEMBER 30, 2010

	E	A a 4 5	
Tyme of Coverage	From To	Amount of	T
Type of Coverage	10	Coverage	Insurer/Name
PORTABLE EQUIPMENT Deductible	10/01/09 10/01/10	Blanket Replacement Cost \$ 250	American Alternative Insurance Corporation
Deductible		\$ 230	
PROPERTY Buildings Personal Property Money and Securities Software Deductible	10/01/09 10/01/10	\$ 3,501,888 402,665 10,000 250,000 500	American Alternative Insurance Corporation
ACCIDENT AND SICKNESS Accidental Death and Dismemberment Medical Disability	10/01/09 10/01/10	\$ 100,000 50,000 1,000/500	National Union Fire Insurance Company
WORKERS COMPENSATION	10/01/09 10/01/10	Statutory Limit	Texas Municipal League Intergovernmental Risk Pool


MONTGOMERY COUNTY EMERGENCY SERVICES DISTRICT NO. 8 TAXES LEVIED AND RECEIVABLE FOR THE YEAR ENDED SEPTEMBER 30, 2010

TAXES RECEIVABLE – OCTOBER 1, 2009 Adjustments to Beginning Balance	\$ 69,599 (7,747)	\$	61,852
Original 2009 Tax Levy Adjustments to 2009 Tax Levy	\$ 2,597,858 13,507		2,611,365
TOTAL TO BE ACCOUNTED FOR		\$	2,673,217
TAX COLLECTIONS:			
Prior Years	\$ 18,996		
Current Year	2,571,382	_	2,590,378
TAXES RECEIVABLE – SEPTEMBER 30, 2010		<u>\$</u>	82,839
TAXES RECEIVABLE BY YEAR:			
2009		\$	39,983
2008			14,386
2007			8,365
2006			4,229
2005			4,213
2004			2,939
2003			1,733
2002			1,461
2001			1,455
2000			968
1999			932
1998			682
1997			274
1996			238
1995 and prior			981
TOTAL TAXES RECEIVABLE BY YEAR		<u>\$</u>	82,839

MONTGOMERY COUNTY EMERGENCY SERVICES DISTRICT NO. 8 TAXES LEVIED AND RECEIVABLE FOR THE YEAR ENDED SEPTEMBER 30, 2010

	2009	2008	2007	2006
PROPERTY VALUATIONS	<u>\$3,411,965,089</u>	<u>\$3,073,480,351</u>	<u>\$2,498,230,105</u>	\$2,066,276,332
TAX RATE PER \$100 VALUATION	\$ 0.0762	\$ 0.0722	<u>\$ 0.0736</u>	\$ 0.0725
ADJUSTED TAX LEVY*	\$ 2,611,365	<u>\$ 2,243,456</u>	\$ 1,838,700	<u>\$ 1,498,054</u>
PERCENT OF TAXES COLLECTED TO TAXES LEVIED	9 <u>8.48</u> %	99.36%	<u>99.55</u> %	<u>99.72</u> %

^{*} Based upon the adjusted tax levy at the time of the audit for the fiscal year in which the tax was levied.



MONTGOMERY COUNTY EMERGENCY SERVICES DISTRICT NO. 8 BOARD OF COMMISSIONERS AND CONSULTANTS SEPTEMBER 30, 2010

District Mailing Address

- Montgomery County Emergency Services District No. 8

335 Volunteer Lane Spring, TX 77380-3527

District Telephone Number

- (281) 292-6677

Commissioners	Term of Office Appointed Expires	j ye:	s of Office for the ar ended aber 30, 2010	Reiml f yea	expense oursements for the ar ended ber 30, 2010	Title
James L. Kelly	01/01/10 12/31/11	\$	3,000	\$	726	President
George Biernesser	01/01/09 12/31/10	\$	750	\$	-0-	Vice President
John Rodriquez	01/01/09 12/31/10	\$	-0-	\$	-0-	Secretary
Rodney Otto	01/01/10 12/31/11	\$	3,000	\$	599	Treasurer/ Investment Officer
Andy Walters	01/01/10 12/31/11	\$	-0-	\$	-0-	Assistant Treasurer

The limit of fees of office that a Commissioner may receive during a year is \$3,000 as set by the Health and Safety Code-Chapter 775. Fees of office and expense reimbursements are the amounts actually paid to a Commissioner during the District's current fiscal year.

MONTGOMERY COUNTY EMERGENCY SERVICES DISTRICT NO. 8 BOARD OF COMMISSIONERS AND CONSULTANTS SEPTEMBER 30, 2010

Consultants:	Fees for the year ended September 30, 2010		Title
Coveler & Katz, P.C. 820 Gessner, Suite 1710 Houston, TX 77024	\$	27,561	Attorney
McCall Gibson Swedlund Barfoot PLLC Certified Public Accountants 13100 Wortham Center Drive, Suite 235 Houston, TX 77065-5610	\$	12,500	Auditor
Municipal Accounts & Consulting, Inc. 2507 N. Frazier, Suite 300 Conroe, TX 77301	\$	35,011	Bookkeeper
Montgomery County Appraisal District P.O. Box 2233 Conroe, TX 77305	\$	19,296	Central Appraisal District
J. R. Moore, Jr. Montgomery County Tax Assessor/Collector 400 N. San Jacinto Conroe, TX 77301	\$	2,572	Tax Assessor/ Collector